Cubic Cascade

CREATE YOUR FUTURISTIC STYLE WITH OUR SPRING/SUMMER 2021 INNOVATIONS



Cubic Cascade

These feminine, shoulder-skimming earrings create an optical illusion that elongates the neck. The ombré crystal beads graduate from intense cobalt and shimmering sapphire to gleaming gold and sparkling iridescence.



Get Ready!

To create these pieces you'll need the following products:

Swarovski crystals you need

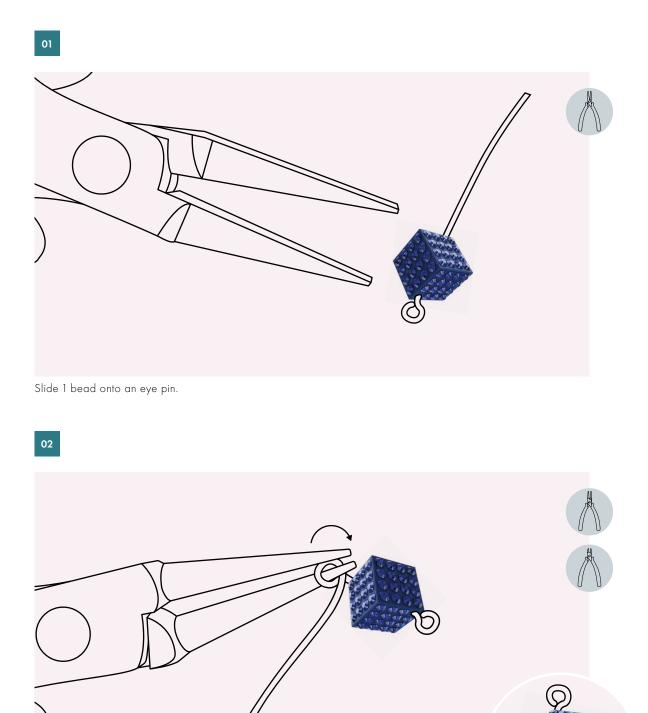
	Product	Art. No.	Quantity	Size	Color (Code)
	Beads	5601	4	8 mm	Black Diamond (215)
	Beads	5601	4	8 mm	Crystal Golden Shadow ´B´ (001 GSHA)
Ð	Beads	5601	4	8 mm	Crystal AB ´B´ (OO1 AB)
	Pavés Pures	86401	4	8 mm	Majestic Blue (15 296)
	Pavés Pures	86401	4	8 mm	Light Sapphire Shimmer (43 211 SHIM)

Other products you need

Product	Quantity	Size	Color
Earring hooks	2	-	Gold
Eye pins	18	-	Gold
Head pins	2	-	Gold

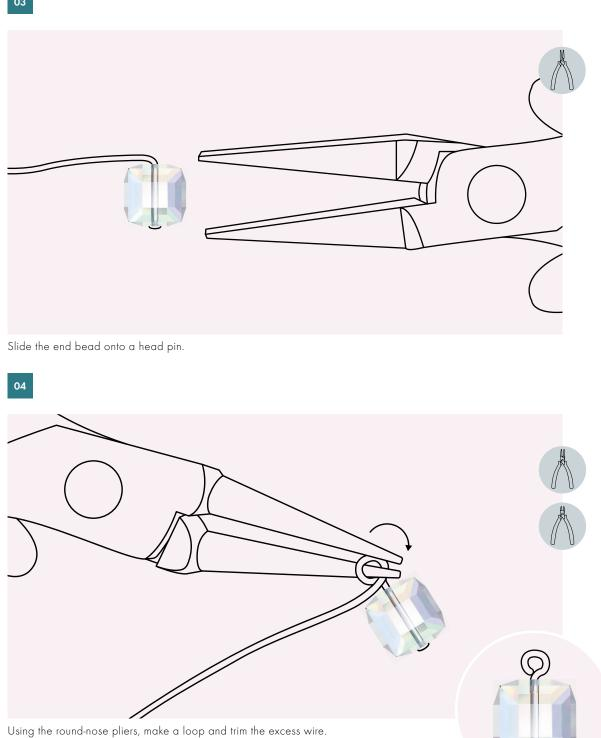
Tools



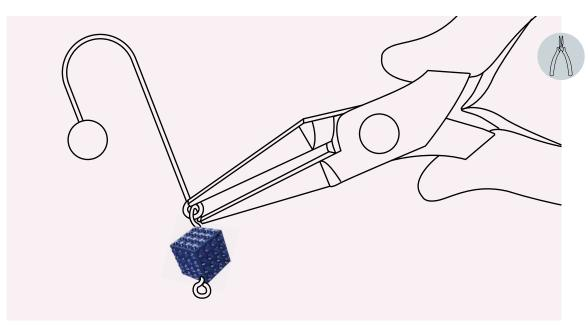


Using round-nose pliers, make a loop as shown and trim the excess wire. Repeat these steps for each of the beads except for the two that you want to use as end beads at the bottom end of the earrings.

4



Repeat for the other end bead.

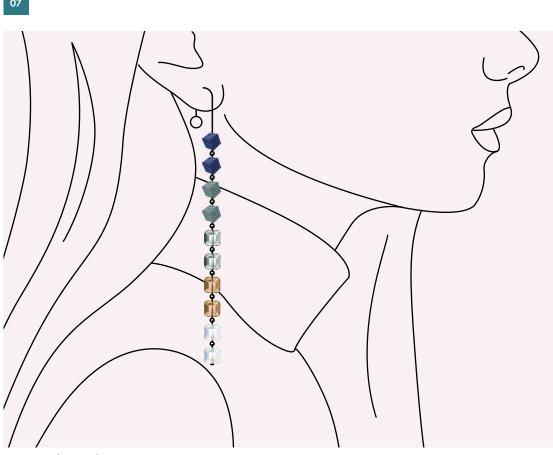


Attach the earring hook to the top.





Loop the beads together in the color sequence as shown.



You're ready to make an entrance!

You'll find this, along with many other inspiring projects, on our website: CREATE-YOUR-STYLE.COM



